

# Summary of workshop: "Optimisation of Research Vessel Design for Acoustic Sensors", Kiel 16. March 2010

Hans Petter Knudsen



Invited speakers:

**Dr.-ing. Uwe Hollenbach**: Hull forms and Hydro-Acoustic and the Predictability of Bubble Sweep Down

**Timothy Gates**: Acoustic Issues on Multibeam Equipped Ships

Olivier Lefort: Gondolas and drop keels

Hans Petter Knudsen: Norwegian experience in implementing ICES 209



# Dr.-Ing. Uwe Hollenbach HSVA Hamburg Ship Model Basin:

#### HSVA

THE HAMBURG SHIP MODEL BASIN DESIGN \* EXPERIMENTS \* ANALYSIS

#### **Hull Form and Hydro-Acoustics**

- R/V "METEOR"
- R/V "HEINCKE"
- R/V "JAMES COOK"
- Structure of Bow Waves
- 5. Mechanisms for Bubble Sweep Down
- 6. Proposed modern Hull Form for a Research Vessel
- 7. Appendages (gondolas, drop keels, etc.)
- 8. Predictions for Bubble Sweep Down Numerical Calculations
- 9. Predictions for Bubble Sweep Down Model Tests
- 10. Conclusions

16.03.2010





#### Mechanism of the Bubble Sweep Down

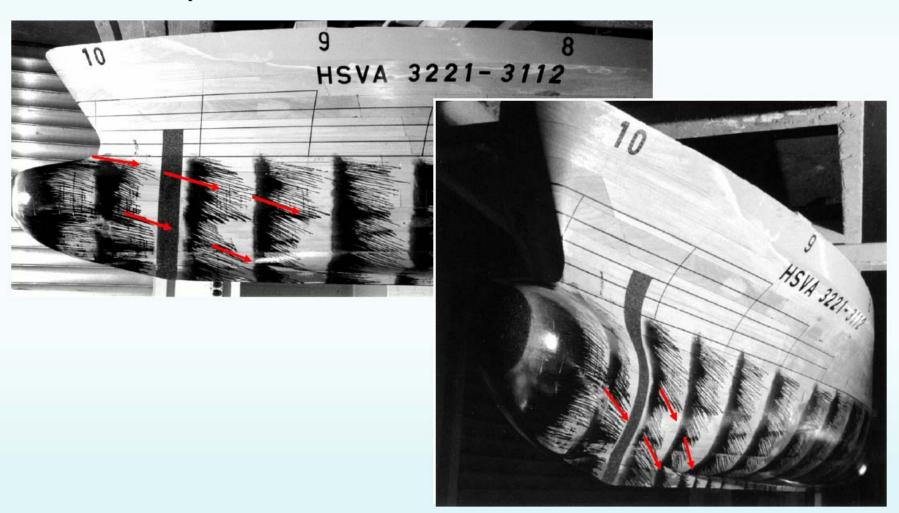
- The breaking bow (ships) wave generates air bubble clouds in vicinity of the water surface
- 2. In areas of low pressure (bulbous bow, forward shoulder, forward bilge area) air bubbles may emerge from saturated air
- Transport of air bubbles from the water surface / from the ship sides along the flow lines to the sensor areas in the ships bottom
- 4. Heave and pitch motions additionally generate air bubbles and force the transport from the water surface along the flow lines to the ships bottom







#### R/V METEOR paint flow test





#### Recommendations for Research Vessel Design

- Make your hull as long and as slender as possible, this will reduce the breaking bow wave and the generation of air bubbles in vicinity of the water surface.
- Reduce the wave making for the operational draught and speed range of your research vessel and not only for the design draught and design speed.
- 3. Design the hull form in such a way to avoid strong downwards flow lines in the fore body.
- Support the design process by numerical calculations. Start with potential flow methods in the first stage and validate the results by viscous flow methods including free surface.
- Today there are no established numerical methods and/or model testing techniques to predict bubble sweep down!





#### Timothy Gates, ManTech, U.S.A.:

# Acoustic Issues on Multibeam Equipped Ships (63 slides) ISOM KIEL 16 March 2010









# **Typical Noise Sources**

- Machinery noise
- Flow/hydrodynamic noise
- Appendage cavitation
- Propeller cavitation and noise
- Bubble sweepdown effects

















# T-AGS 60 Class Current Configuration Bubble Divertor



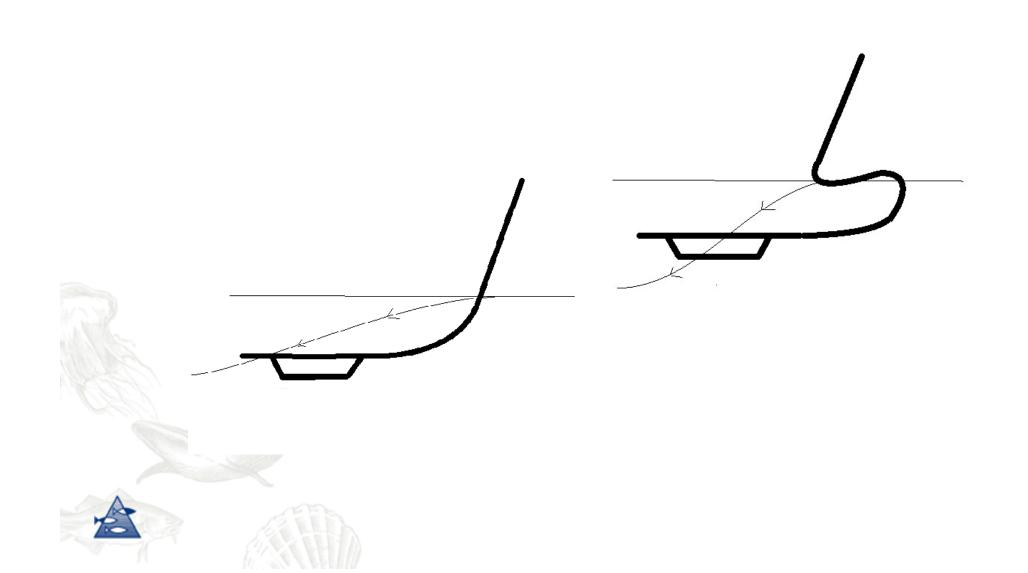
Photo courtesy of Mike Carver NAVO




# Olivier Lefort, Ifremer: Gondolas and drop keels



# **Avoiding Bulbs**






 Confirm the design before building trough towing tank trials with color injection at the bow and visualizations with cameras fixed in the water under the towing tank platform

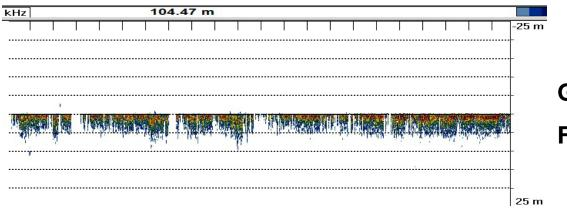




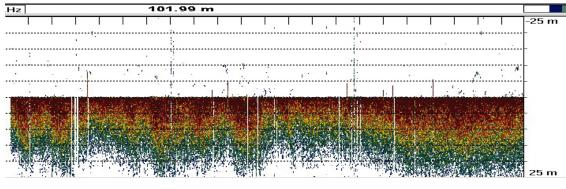






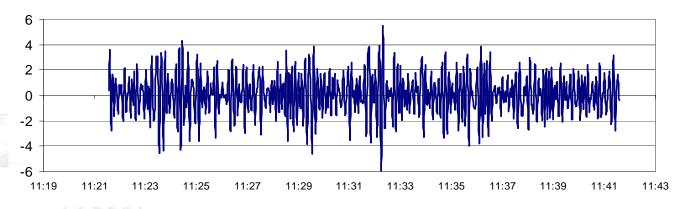


Gondola
False detections # 7



Transducer lower and forward

False detections < 1

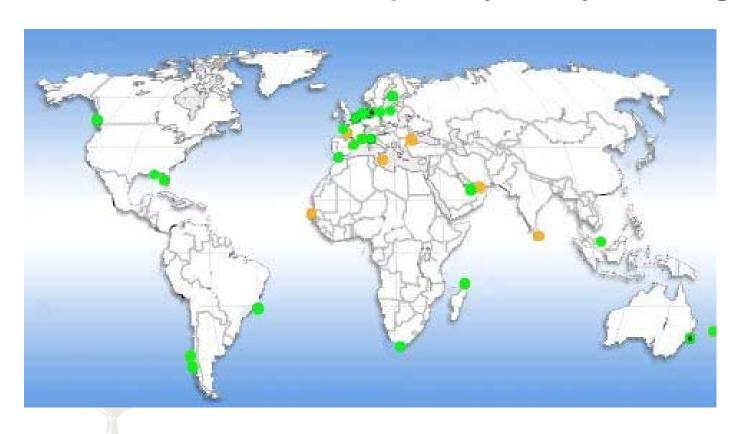


**Pitch** 



11H22 - mer de l'avant - 5 nds

# Still a worldwide capability of dry-docking



Drydock possibility



## **Conclusions**

 Those recommendations are NOT an insurance, but means of building a conviction and reduce risk against bubbles on transducers.

 We know quite nothing about bubbles size repartition in the water column and the influence of their size against transducers frequencies.





# Norwegian experience in implementing ICES 209

Hans Petter Knudsen

Optimisation of Research Vessel Design for Acoustic Sensors, Kiel 16. March 2010





# **Background**

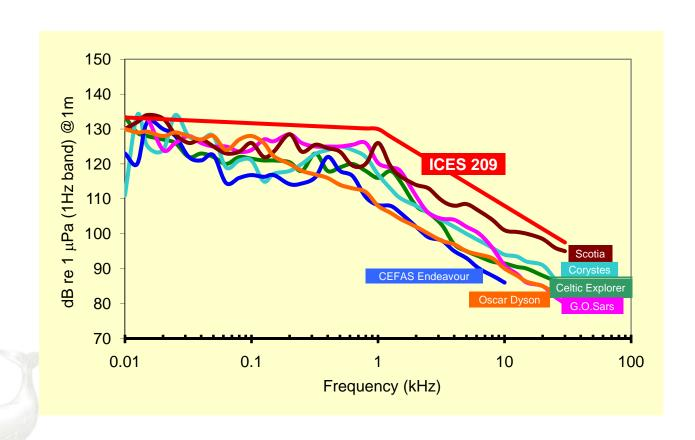
What is reduced noise good for?

- Echo sounder performance
  - That is to run as fast as possible with acceptable noise level (a good echo sounder is less worth with a noisy vessel). This has always been an issue.
- Fish avoidance behaviour
  - Collect fisheries acoustics data under undisturbed conditions. Fish target strength and directivity is essential.
- Personnel comfort level and work environment
- Extended lifetime of machinery





# Several recent research vessels comply with ICES 209

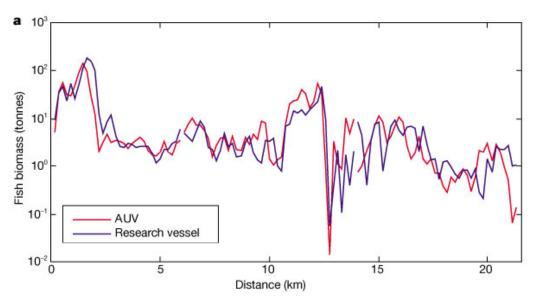


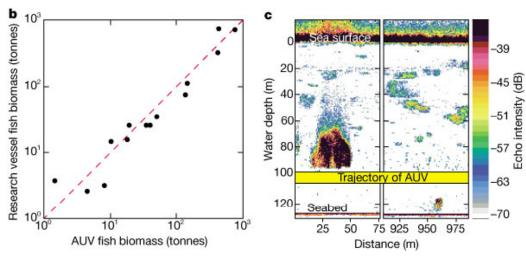






RV Scotia (1998) vs Autosub



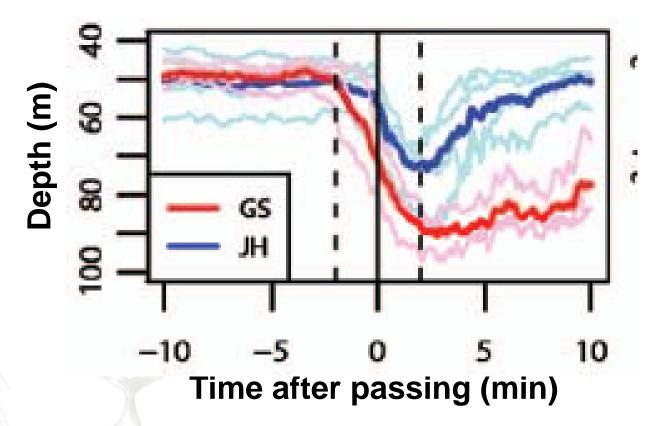




P. G. Fernandes, A. S. Brierley, E. J. Simmonds, N. W. Millard, S. D. McPhail, F. Armstrong, P. Stevenson and M. Squires



# Herring school avoidance behaviour

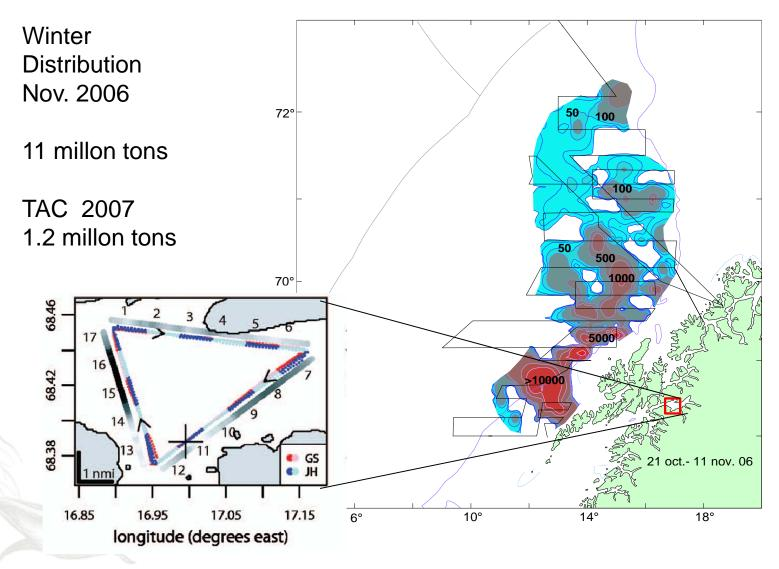


From: "Silent research vessels are not quiet" JASA Express Letters

Egil Ona, Olav Rune Godø, Nils Olav Handegard, Vidar Hjellvik, Ruben Patel and Geir Pedersen. Institute om Marine Research, Bergen

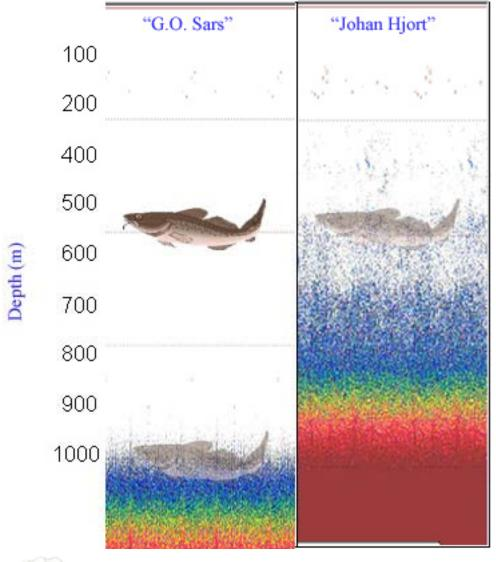


# **Spring Spawning Herring**



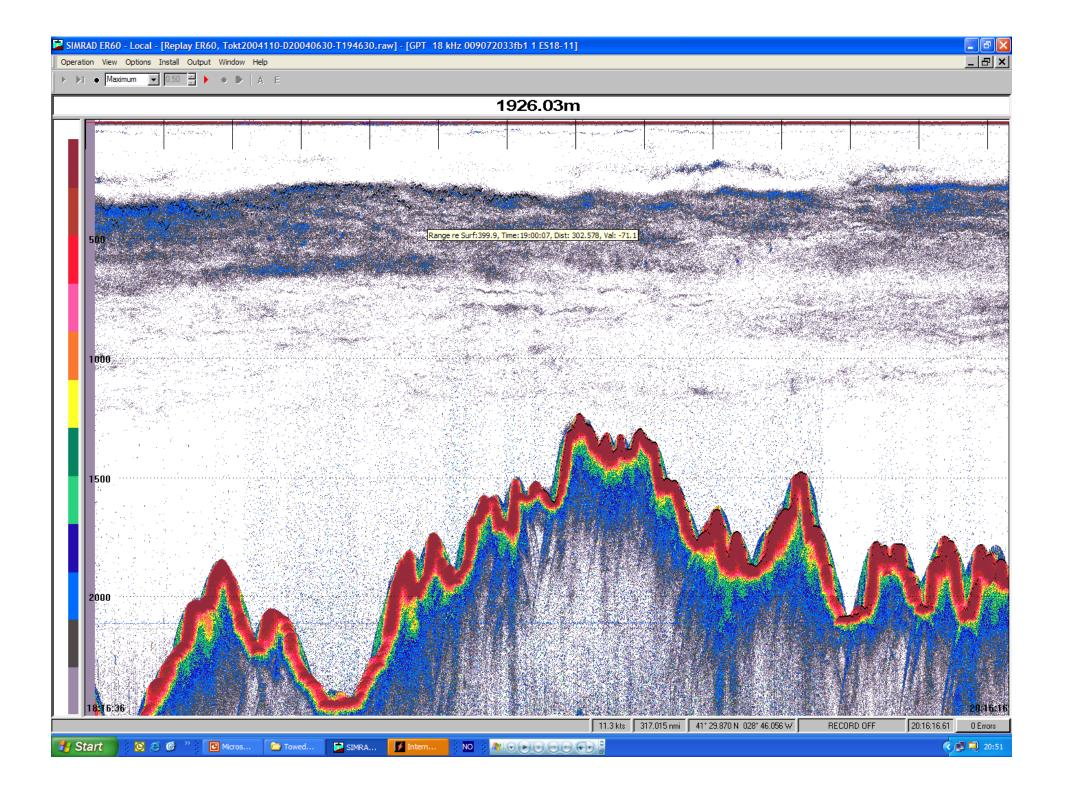


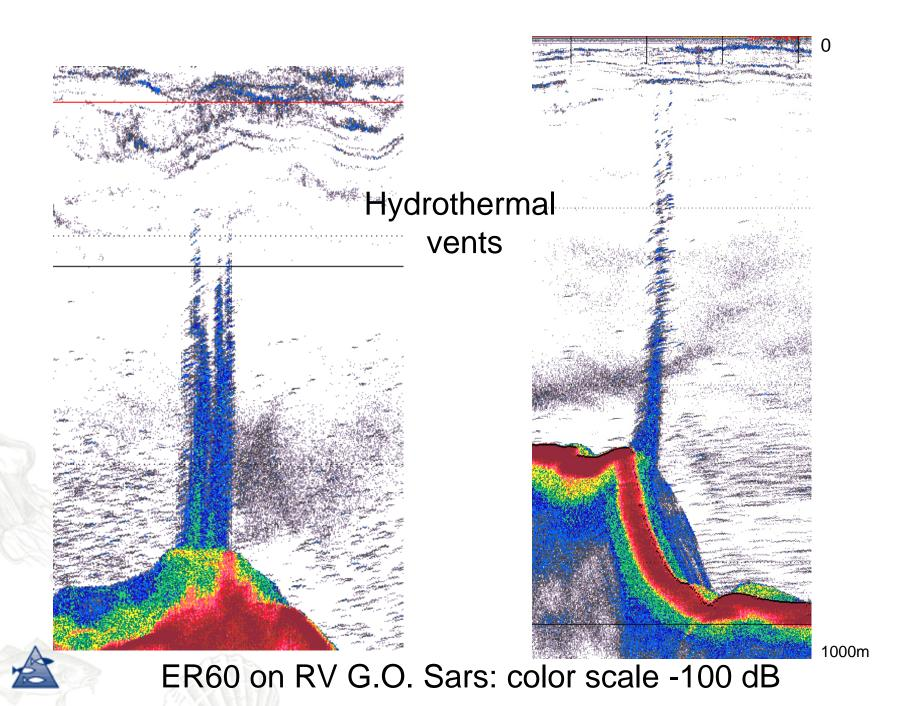
## Benefits from reduced noise
















Fisheries acoustics helps geologists to discover fascinating landscapes

# Conclusions

- The concept with resilient mounted diesel engines, DC motors and FPP is the only proven method to comply with ICES 209.
- The concept is considerably more expensive than conventional systems.
- Noise reduced vessels produce better acoustic data of all kinds.
- The personnel comfort and working environment is better.
- Some fish avoidance behaviour is not fully understood.

